

Inline diaphragm seal for threaded pipe connection Type series DS1260



Application area

- Food industry
- Pharmaceutical industry
- Biotechnology

Features

- Circular diaphragm of stainless steel, slightly grooved, laser welded
- Pipe connections 10x1,5 up to 20x2
- Volume optimised diaphragm base
- System fillings for different applications
- Measuring device connection:
 - directly welded
 - directly screwed
 - with temperature decoupler
 - with capillary

Options

- Labom REconnect quick coupling device for easy and safe separation and connection of diaphragm seal systems. Available with a wide range of pressure gauges and pressure transmitters; Type series MK1000, see data sheet DB_D6-022
- Certificates
 - Material certificate acc. to EN 10204-3.1
- Special materials upon request
- Oxygen free of oil and grease
- Negative pressure and vacuum service

Application

Suitable for mounting to bourdon tube pressure gauges and pressure transmitters. The diaphragm seal for threaded pipe connections is used mainly for dead-zone free pressure measurement.

Technical data

Constructional design

Basic body: Volume reduced diaphragm base

Material:

stainless steel mat.-no. 1.4404/1.4435

(316L)

Diaphragm: Inline diaphragm

Material wet- Diaphragm: ted parts: See order details

Basic body:

Stainless steel mat.-no. 1.4404/1.4435

(316L)

Process connection

Design: DN 15, directly welded to pipe or con-

nection to Swagelok- oder Ermeto

screwing.

Nominal pres- See order details.

sure, Nominal width:

Nominal pressure stages as per order details correspond with the threaded pipe connections per EN 10305-1. Maxi-

mum nominal pressure stage: PN 250. The nominal pressure stage of the pipe

connection has to be observed.

Sealing are not included in the scope of delivery.

Measuring device connection

See order details.

Material stainless steel mat.-no. 1.4301 (304)

System filling

See order details; further upon request.

Further details about pressure transmission fluids see general technical information TA_038.

Negative pressure and vacuum service

Labom pressure transmission fluids can be used in vacuum conditions at room temperature if the diaphragm seal is installed correctly. Special treatment during manufacturing is necessary, if the system will be exposed to higher temperatures later during operation.

A differentiation is made between negative pressure service and vacuum service. Which treatment is required (standard, negative pressure service or vacuum service) depends on the critical process condition, when the system is exposed to min. pressure at max. temperature.

Upon request, we provide an optimised design of the system.

For further details on pressure transmission fluids and negative pressure and vacuum service, see general technical information TA 038.

Temperature error

In order to optimise the system we provide a detailed error calculation upon request.

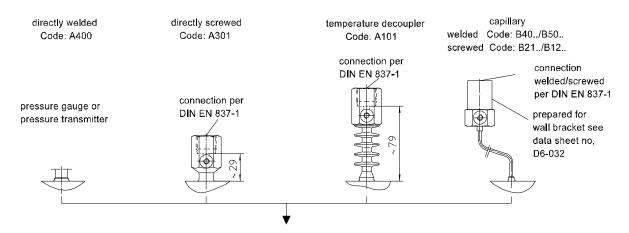
Weight

With measuring device connection G1/4 approx. 1.0 kg

Further information about diaphragm seals see general technical information TA_031.

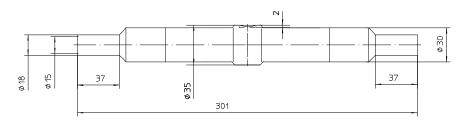
Flame arrester MF21xx for connection of measuring devices to zone 0 see data sheet D6-025.

Measuring device connection

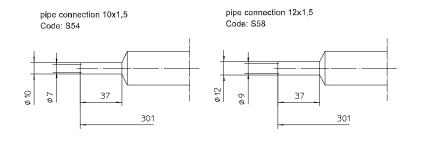


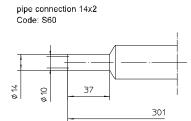
Dimensions

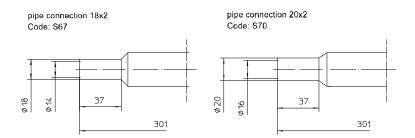
pipe connection 18x1,5 [S66]



various sizes of pipe connections available







Inline diaphragm seal with threated pipe connection, Type series DS1260

Order details inline diphragm seal DS1260					
DS1260	DS1260 inline diaphragm seal DN 15 for threated pipe connections ¹				
S54	connections both sides for pipes	10 x 1.5	PN 250		
S58		12 x 1.5	PN 250		
S60		14 x 2	PN 250		
S66		18 x 1.5	PN 160		
S67		18 x 2	PN 160		
S70		20 x 2	PN 250		
F1	total length 301 mm, pipe connections 37 mm		ections 37 mm		
F9	insertion length L	as in writing			
G1	material	wetted parts stainless steel matno. 1.4435 (316L)			
G99	material	further materials as in writing			
A400	measuring device connection	directly	welded		
A301			screwed G1/4		
A101		with temperature decoupler	screwed G1/4		
B40		with capillary	welded		
B21			screwed G1/4		
B50		with capillary and stainless steel protective tube	welded		
B12			screwed G1/4		
11		capillary length	1 m		
12			1.6 m		
13			2.5 m		
14			4 m		
21			5 m		
15			6 m		
23			7 m		
16			8 m		
17			10 m		
9			others		
	system filling ²	pressure transmission fluid	temperature range ³		
L22		synthetic oil, free of silicone FD1, standard	-10140 °C		
L23		synthetic oil, free of silicone FD1, pls. specify max. temperature	-40230 °C		
L34		vacuum oil FV4	-25260 °C		
L35		high temperature oil FH	-20400 °C		
L10		low temperature oil FM5 ⁴	-90160 °C		
L30		halocarbon oil FC	-50190 °C ⁵		

Additional features (to be indicated in case of need, only)			
W1020	material certificate per EN 10204-3.1, wetted parts		
W4001	oxygen free of oil and grease		
X1	negative pressure service ⁶		
X2	vacuum service ⁶		

Order code (example): DS1260 - S54 - F1 - G1 - A400 - L22 - ...

¹ further connections upon request

² for more detailed information about pressure transmission fluids see TA_038.

Please state temperature range to allow an accurate calculation of the system.

 $^{^{3}}$ max. media temperature for pressures > 0 bar rel.

⁴ not possible with vacuum service (order code X2)

⁵ for oxygen applications (in combination with order code W4001), a temperature range of -50...60 °C applies

 $^{^{\}rm 6}$ temperature limits see Technical Information TA_038 (Pressure transmission fluids)