

Diaphragm seal variable connections Type series DD111.



Application area

- Machinery construction
- Chemical and petrochemical industry
- General process technology

Features

- Separating diaphragm of stainless steel or special material
- Volume optimised diaphragm base
- System fillings for different applications
- Various process connections; screw-in thread, flanges per EN and ASME
- Measuring device connection:
 - directly welded
 - directly screwed
 - with temperature decoupler
 - with capillary

Options

- Labom REconnect quick coupling device for easy and safe separation and connection of diaphragm seal systems. Available with a wide range of pressure gauges and pressure transmitters; Type series MK1000, see data sheet DB_D6-022
- Certificates
 - Material certificate acc. to EN 10204-3.1
- Oxygen free of oil and grease
- Negative pressure and vacuum service

Application

Suitable for mounting to bourdon tube pressure gauges and pressure transmitters. The diaphragm seal for variable connections is suited for measuring aggressive, highly viscous media and for high process temperatures.

Technical data

Constructional design

Basic body: Volume reduced diaphragm base

Material:

Stainless steel mat.-no. 1.4404 (316L)

Diaphragm: Flat diaphragm

Material wet- Diaphragm: ted parts: See order details

Basic body:

Stainless steel mat.-no. 1.4404 (316L)

Process connection

Design: See order details

Gasket

See order details.

In case of diaphragm with PTFE foil: gasket PTFE

Measuring device connection

See order details.

Material stainless steel mat.-no. 1.4301 (304)

System filling

See order details; further upon request.

Further details about pressure transmission fluids see general technical information TA 038.

Negative pressure and vacuum service

Labom pressure transmission fluids can be used in vacuum conditions at room temperature if the diaphragm seal is installed correctly. Special treatment during manufacturing is necessary, if the system will be exposed to higher temperatures later during operation.

A differentiation is made between negative pressure service and vacuum service. Which treatment is required (standard, negative pressure service or vacuum service) depends on the critical process condition, when the system is exposed to min. pressure at max. temperature.

Upon request, we provide an optimised design of the system.

For further details on pressure transmission fluids and negative pressure and vacuum service, see general technical information TA 038.

Temperature error

In order to optimise the system we provide a detailed error calculation upon request.

Weight

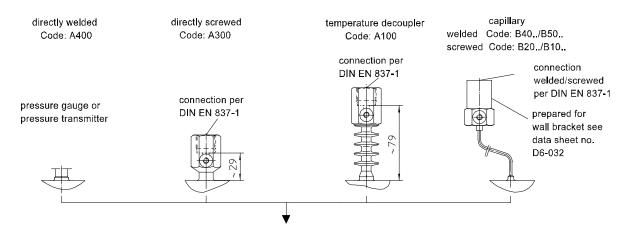
With measuring device connection G1/2:

G1/2 , PN 100: approx. 1.5 kg
G1/2 , PN 250: approx. 2.1 kg
DN 25, PN 10-40: approx. 2.5 kg
DN 50, PN 10-40: approx. 3.5 kg

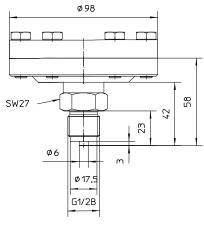
Further weights upon request.

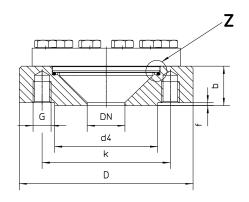
Flame arrester MF21xx for connection of measuring devices to zone 0 see data sheet D6-025.

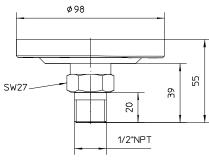
Measuring device connection

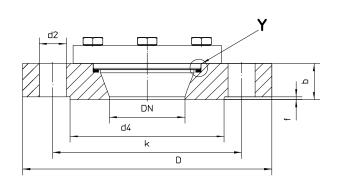


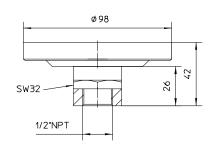
Dimensions

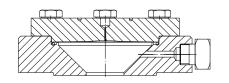


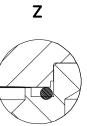


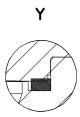












o-ring gasket

flat gasket

Dimensions (mm) per EN 1092-1									
DN	PN	D	d4	k	G		no. bore holes	b	f
25	10/40	115	68	85	M12		4	26	2
50	10/40	165	102	125		18	4	24	2

Dimensions (mm) per ASME B16.5									
DN	Class	D	d4	k	G	d2	no. bore holes	b	f
1"	150	110	51	79.4	M12	-	4	32	2
1"	300	125	51	88.9	M16	-	4	32	2
2"	150	150	92	120.7	M16	-	4	24	2
2"	300	165	92	127	-	19	8	42	2
2"	400-600	165	92	127	-	19	8	45	7

Order details

Diaphragm seal, variable connections Type series DD111 .

Order details	DD111 .							
DD111 .	Diaphragm seal, variable conne	ection						
0	4:	standard						
2	connection to zone 0							
			threated connection per EN 837-1					
D10011			G1/2 B	PN 100		1.4404 (316L)		
D10021				PN 250		1.4404 (316L)		
D10013				PN 16		PVDF		
D10012	_			PN 25		1.4404 (316L) PTFE coated		
D10101			1/2" NPT-M	PN 100		1.4404 (316L)		
D10111			1/2 141 1-141	PN 250		1.4404 (316L)		
D10121			1/2" NPT-F	PN 100		1.4404 (316L)		
D10131			1/2 141 1-1	PN 250		1.4404 (316L)		
			open measuring f	ange per EN 1092-1				
D11201				PN 10-40	model B1	1.4404 (316L)		
D12203			DN 25	PN 16		PVDF		
D12202			3.1.20	PN 25	model B2	1.4404 (316L) PTFE coated		
D11351				PN 10-40	model B1	1.4404 (316L)		
D12353		lower flange ¹	DN 50	PN 16		PVDF		
D12352	process connection	lower name	DIV 00	PN 25	model B2	1.4404 (316L) PTFE coated		
			open measuring f	lange per ASME B16	5.5			
D51601					RF 125250 AA	1.4404 (316L)		
D50603				Class 150		PVDF		
D50602			1"	RFSF	1.4404 (316L) PTFE coated			
D51611			Class 300 RFSF RF 125250 AA Class 150 RFSF 2" RF 125250 AA		RF 125250 AA	1.4404 (316L)		
D50612				Class 300	RFSF	1.4404 (316L) PTFE coated		
D51701				RF 125250 AA	1.4404 (316L)			
D50703				Class 150	DEOF	PVDF		
D50702					RESE	1.4404 (316L) PTFE coated		
D51711					RF 125250 AA	1.4404 (316L)		
D50712				Class 300	RFSF	1.4404 (316L) PTFE coated		
D51721				Class 400-600	RF 125250 AA	1.4404 (316L)		
D90		without lower	PN 100 PN 250					
D91		flange						
S1 S2		lower flange without flush boring						
S3	docian	lower flange with flush boring 1/4" NPT, including plug						
S4	design	lower flange with flush boring 1/4" NPT, without plug lower flange with flus boring 1/8" NPT, including plug						
S5	_	lower flange with flush boring 1/8" NPT, including plug lower flange with flush boring 1/8" NPT, without plug						
G1		stainless steel matno. 1.4404 / 1.4435 (316L), standard						
G2	diaphragm material	Tantal						
G2 G3		Hastelloy C276						
G6	- alapinagin material	PTFE foil on stainless steel						
G9	_	as in writing						
H1		NBR (Perbunan), temperature range -25120 °C						
H4	_	PTFE, temperature range -100250 °C						
H7	gasket to pressure chamber ²	FKM (Viton), temperature range -40200 °C						
H13	_							
		spring washer (metal, silver coated)						

	1				
A400		directly	welded		
A300		directly	screwed G1/2		
A100		with temperature decoupler	screwed G1/2		
B40		with capillary	welded		
B20		with capillary	screwed G1/2		
B50		with capillary and stailliess	welded		
B10			screwed G1/2		
11		capillary length	1 m		
12	measuring device connection		1.6 m		
13			2.5 m		
14			4 m		
21			5 m		
15			6 m		
23			7 m		
16			8 m		
17			10 m		
9			others		
		pressure transmission fluid	temperature range ⁴		
L22		synthetic oil, free of silicone FD1, standard	-10140 °C		
L23	system filling ³	synthetic oil, free of silicone FD1, pls. specify max. temperature	-40230 °C		
L34		vacuum oil FV4	-25260 °C		
L35		high temperature oil FH	-20400 °C		
L10		low temperature oil FM5 5	-90160 °C		
L30		halocarbon oil FC	-50190 °C ⁶		

Additional features (to be indicated in case of need, only)				
W1020	material certificate per EN 10204-3.1, wetted parts			
W4001	oxygen free of oil and grease			
X1	negative pressure service ⁷			
X2	vacuum service ⁷			

Order code (example): DD1110 - D10021 - S3 - G1 - ...

¹ flange connection possible for ASME

² not possible for the process connection lower flange, PTFE coated

³ for more detailed information about pressure transmission fluids see TA_038. Please state temperature range to allow an accurate calculation of the system.

⁴ max. media temperature for pressures > 0 bar rel. The temperature range of the used gasket has to be observed

 $^{^{\}rm 5}$ not possible with vacuum service (order code X2)

 $^{^{6}}$ for oxygen applications (in combination with order code W4001), a temperature range of -50...60 $^{\circ}$ C applies

⁷ Temperature limits see Technical Information TA_038 (Pressure transmission fluids)